School Quality Survey for Parents: High Point Elementary

Results

2021-2022 School Year



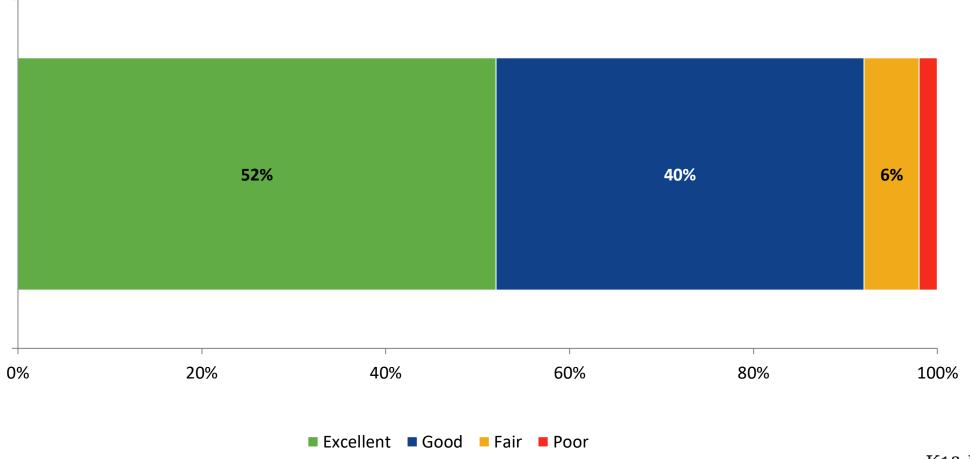
Participation

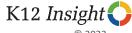
Responding Group	Number of Invitations Delivered (NMax)	Number of Responses (N)	Response Rate	Public Access Link Responses	Total Responses
Parents		20		30	50



Overall Quality

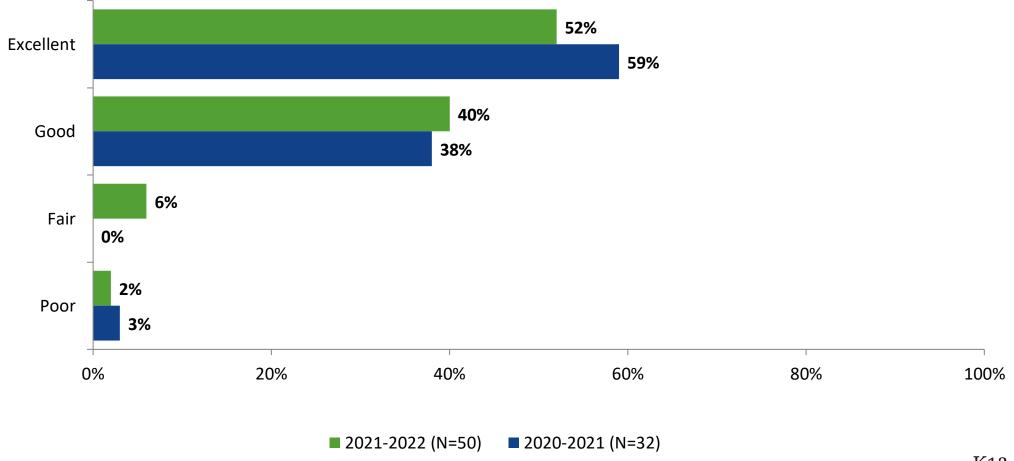
How would you rate the overall quality of your child's school? (N=50)



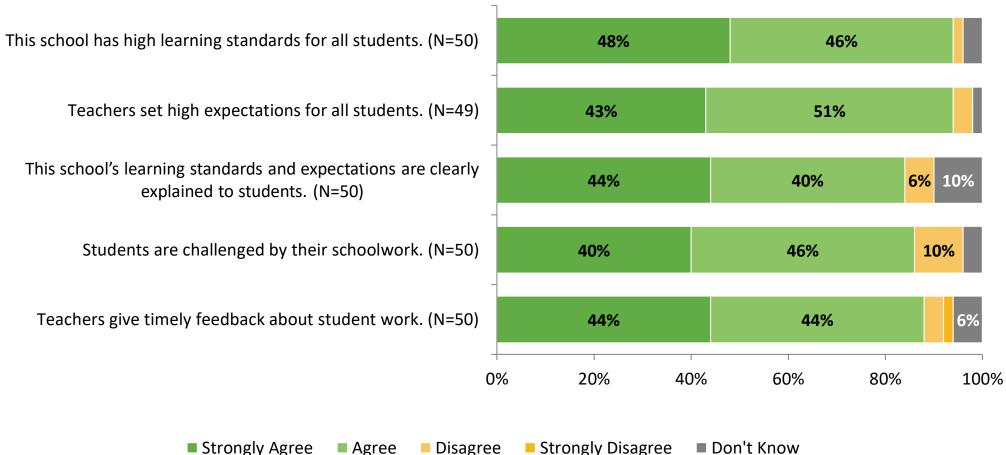


Overall Quality: Comparison Over Time

How would you rate the overall quality of your child's school?

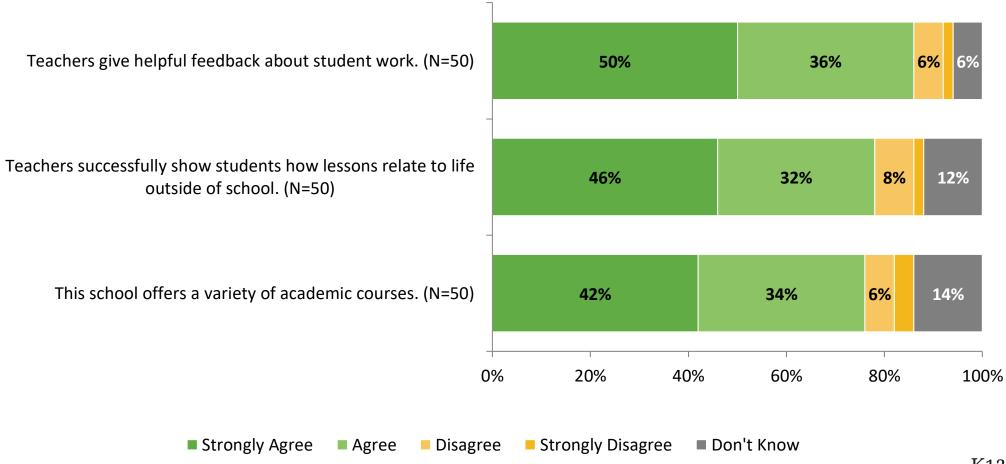


Academic Support



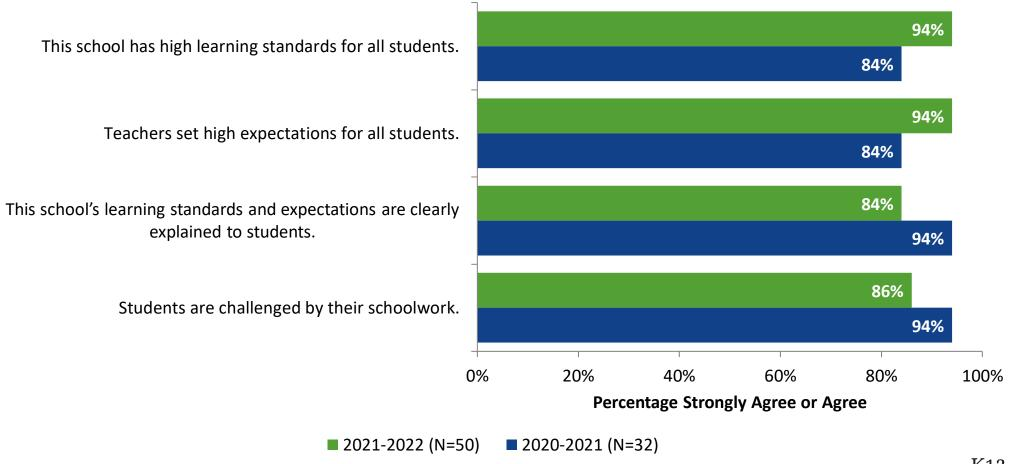


Academic Support (Continued)



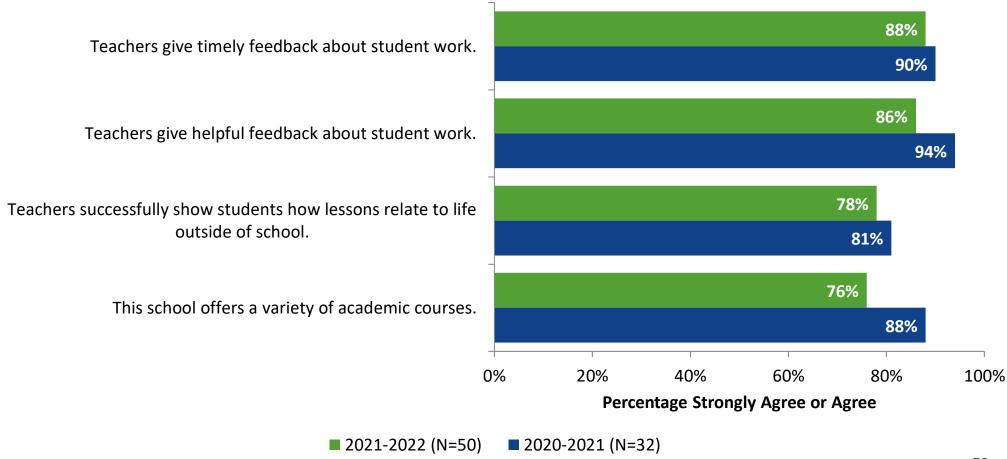


Academic Support: Comparison Over Time





Academic Support: Comparison Over Time (Continued)





Student Support

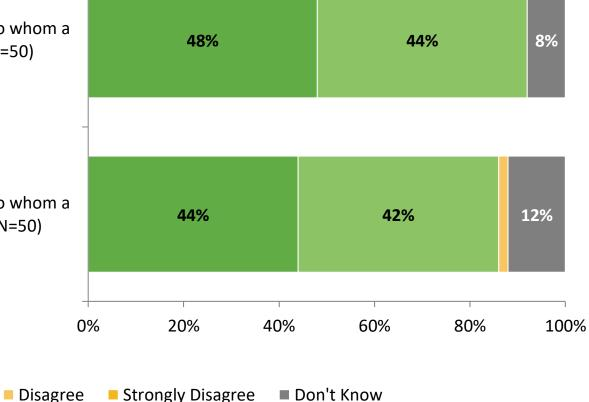
How strongly do you agree or disagree with the following statements?

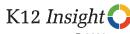
There is a teacher, counselor, or other staff member to whom a student can go for help with a school problem. (N=50)

There is a teacher, counselor, or other staff member to whom a student can go for help with a personal problem. (N=50)

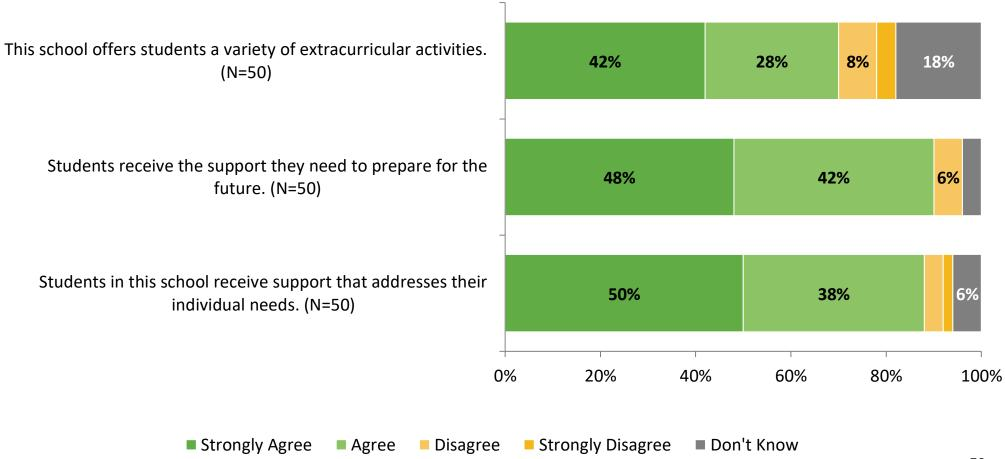
Strongly Agree

Agree





Student Support (Continued)





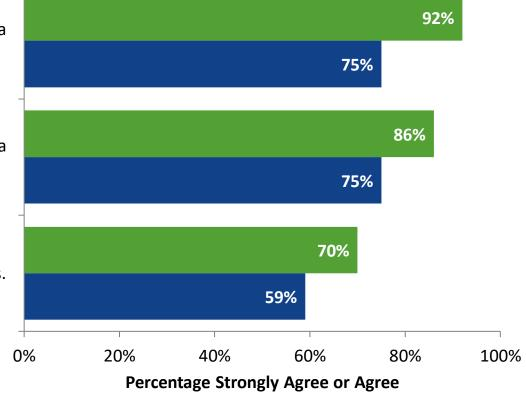
Student Support: Comparison Over Time

How strongly do you agree or disagree with the following statements?

There is a teacher, counselor, or other staff member to whom a student can go for help with a school problem.

There is a teacher, counselor, or other staff member to whom a student can go for help with a personal problem.

This school offers students a variety of extracurricular activities.



■ 2021-2022 (N=50)

■ 2020-2021 (N=32)

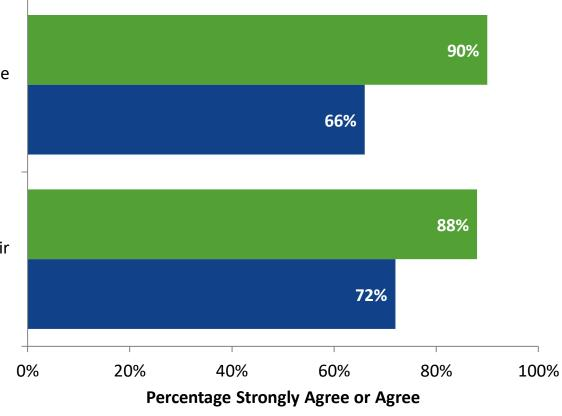


Student Support: Comparison Over Time (Continued)

How strongly do you agree or disagree with the following statements?

Students receive the support they need to prepare for the future.

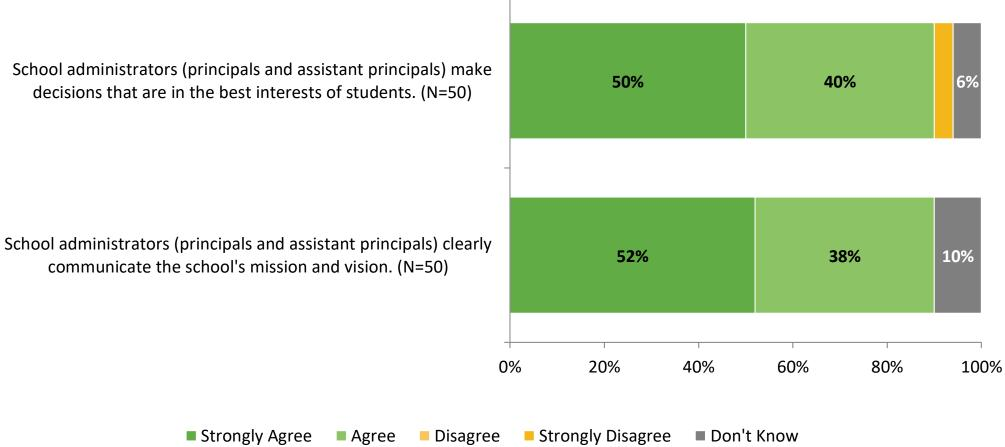
Students in this school receive support that addresses their individual needs.



■ 2021-2022 (N=50) ■ 2020-2021 (N=32)

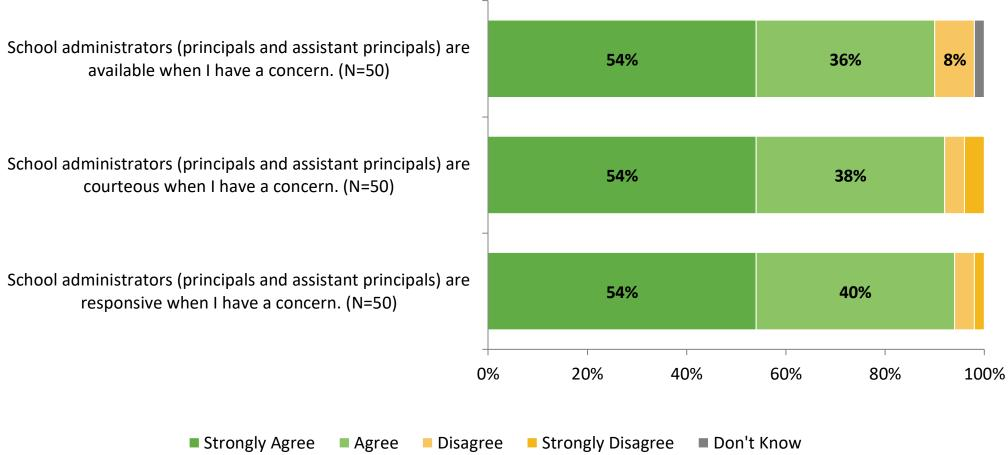


School Leadership





School Leadership (Continued)



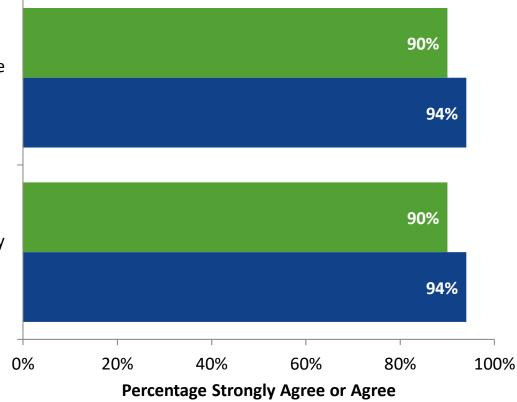


School Leadership: Comparison Over Time

How strongly do you agree or disagree with the following statements?

School administrators (principals and assistant principals) make decisions that are in the best interests of students.

School administrators (principals and assistant principals) clearly communicate the school's mission and vision.



■ 2021-2022 (N=50)

■ 2020-2021 (N=32)



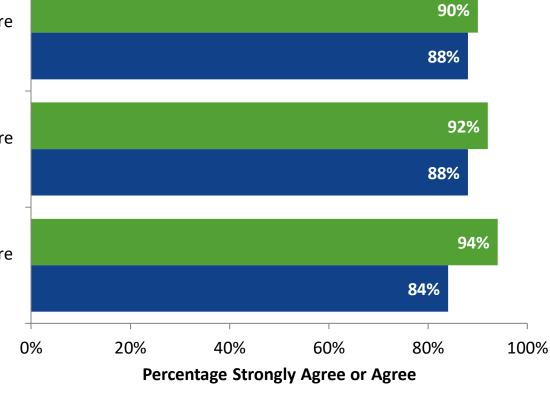
School Leadership: Comparison Over Time (Continued)

How strongly do you agree or disagree with the following statements?

School administrators (principals and assistant principals) are available when I have a concern.

School administrators (principals and assistant principals) are courteous when I have a concern.

School administrators (principals and assistant principals) are responsive when I have a concern.

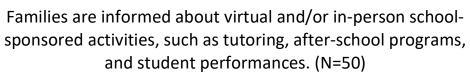


■ 2021-2022 (N=50) ■ 2020-2021 (N=32)

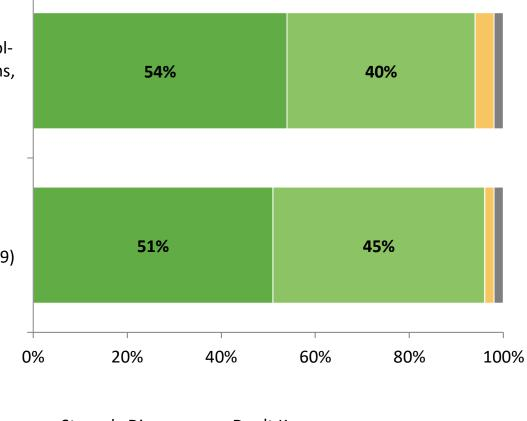


Family Involvement

How strongly do you agree or disagree with the following statements?

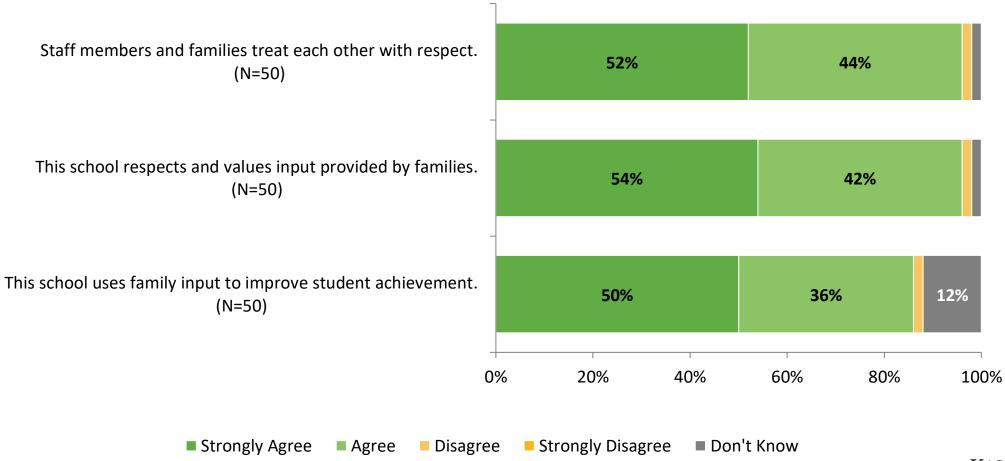


Families are encouraged to attend virtual and/or in-person school-sponsored activities, such as back-to-school night. (N=49)





Family Involvement (Continued)



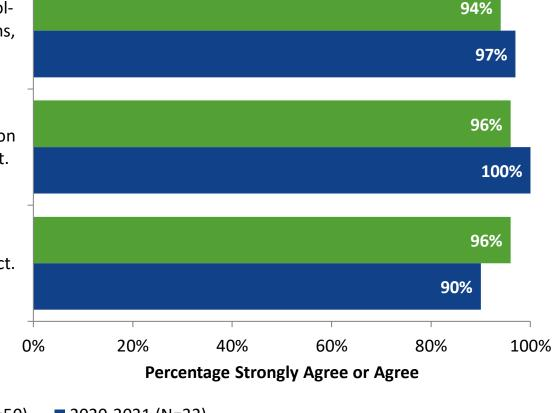
Family Involvement: Comparison Over Time

How strongly do you agree or disagree with the following statements?

Families are informed about virtual and/or in-person schoolsponsored activities, such as tutoring, after-school programs, and student performances.

Families are encouraged to attend virtual and/or in-person school-sponsored activities, such as back-to-school night.

Staff members and families treat each other with respect.



■ 2021-2022 (N=50) ■ 2020-2021 (N=32)

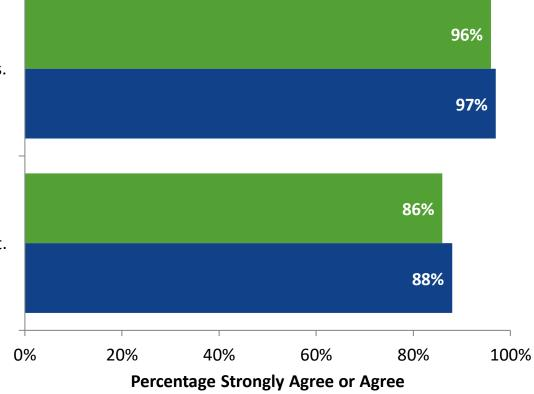


Family Involvement: Comparison Over Time (Continued)

How strongly do you agree or disagree with the following statements?

This school respects and values input provided by families.

This school uses family input to improve student achievement.

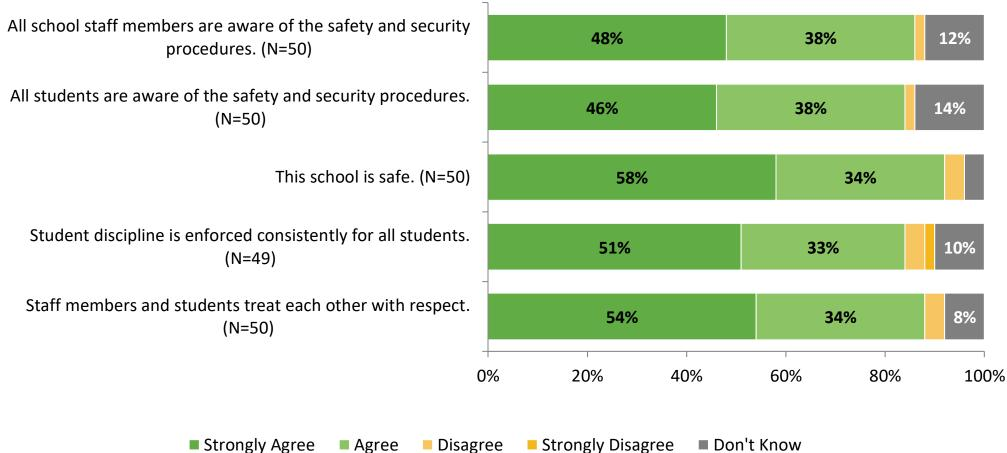


■ 2021-2022 (N=50) ■ 2

■ 2020-2021 (N=32)

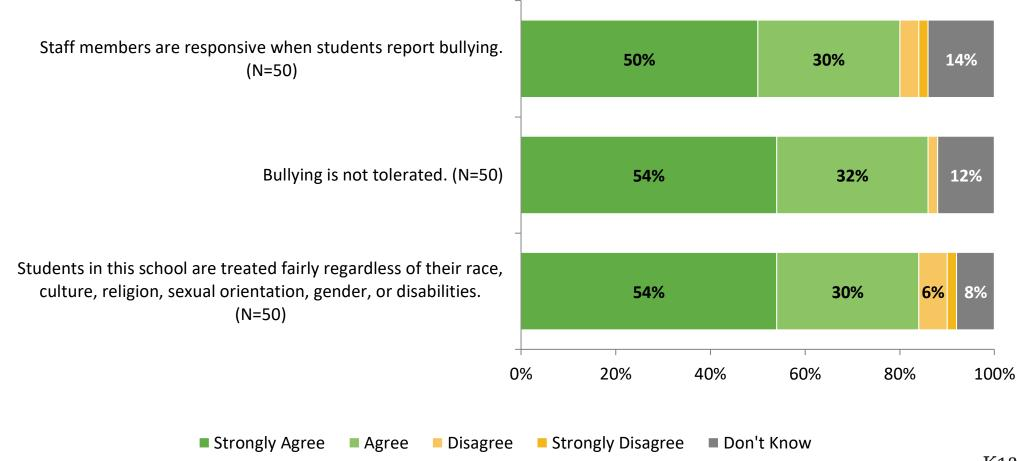


Safety and Behavior



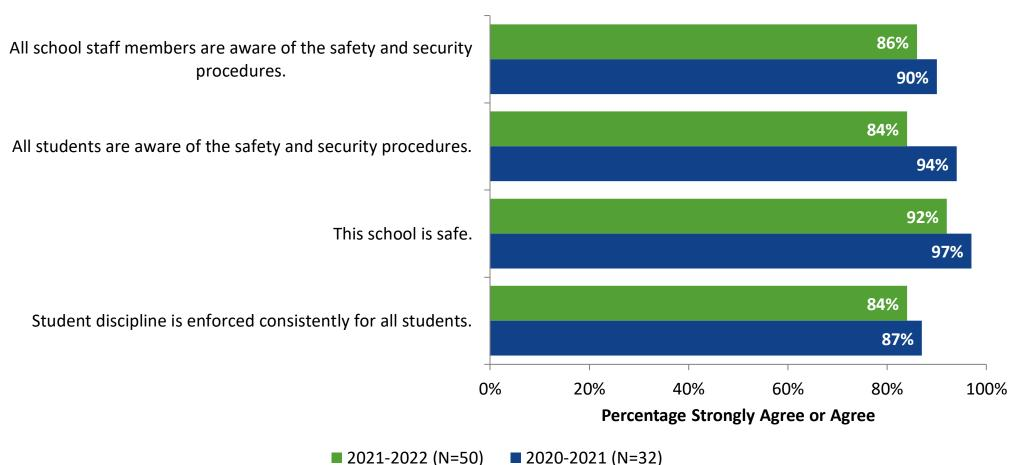


Safety and Behavior (Continued)





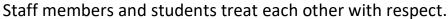
Safety and Behavior: Comparison Over Time





Safety and Behavior: Comparison Over Time (Continued)

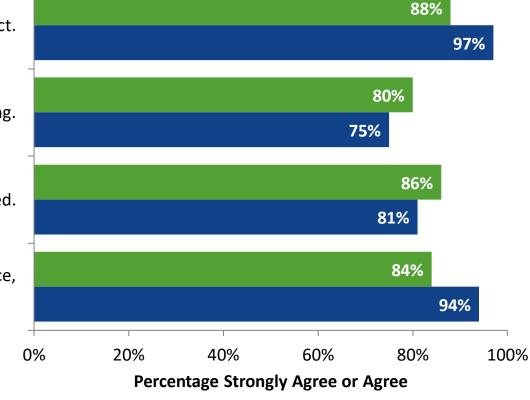
How strongly do you agree or disagree with the following statements?



Staff members are responsive when students report bullying.

Bullying is not tolerated.

Students in this school are treated fairly regardless of their race, culture, religion, sexual orientation, gender, or disabilities.



■ 2021-2022 (N=50)

■ 2020-2021 (N=32)



Highest Ranking Indicators

Survey Item	Percentage Strongly Agree or Agree (%)	School Climate Topic
Families are encouraged to attend virtual and/or in-person school-sponsored activities, such as back-to-school night.	96%	Family Involvement
Staff members and families treat each other with respect.	96%	Family Involvement
This school respects and values input provided by families.	96%	Family Involvement
This school has high learning standards for all students.	94%	Academic Support
Teachers set high expectations for all students.	94%	Academic Support



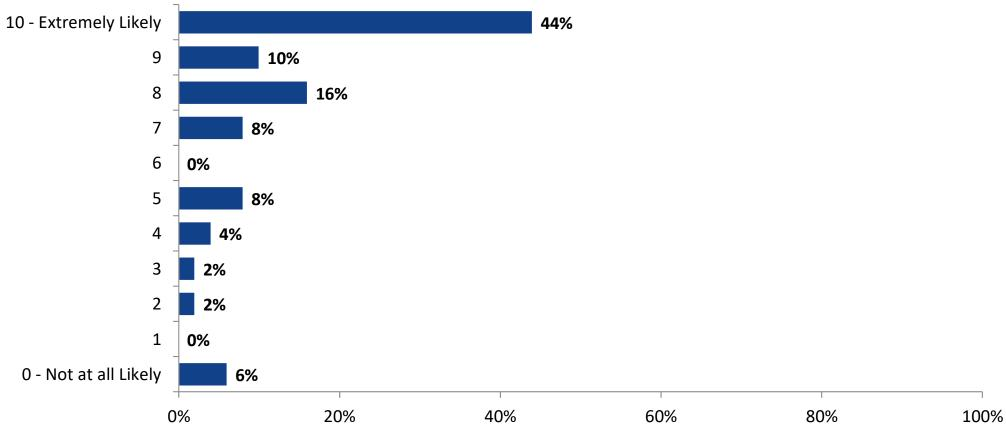
Lowest Ranking Indicators

Survey Item	Percentage Strongly Disagree or Disagree (%)	School Climate Topic
This school offers students a variety of extracurricular activities.	12%	Student Support
Students are challenged by their schoolwork.	10%	Academic Support
Teachers successfully show students how lessons relate to life outside of school.	10%	Academic Support
This school offers a variety of academic courses.	10%	Academic Support
School administrators (principals and assistant principals) are courteous when I have a concern.	8%	School Leadership



Net Promoter Score - School

How likely are you to recommend your child's school to a family member or friend? (N=50)

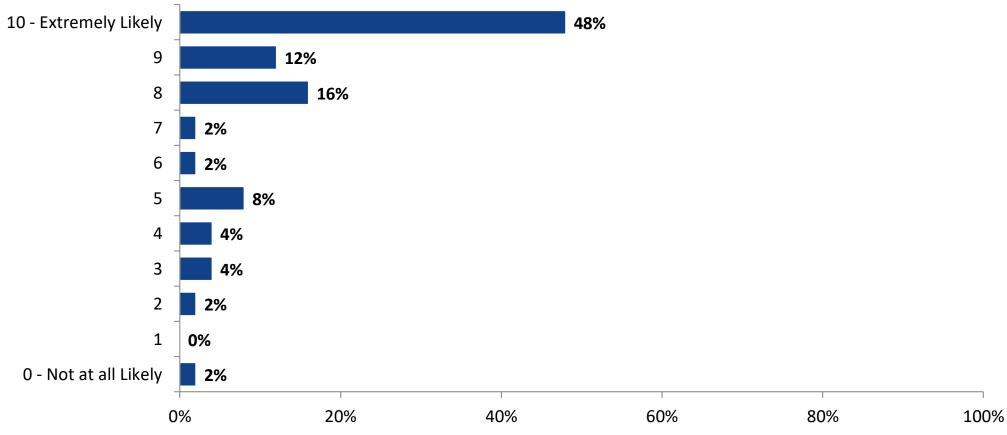


Note: The Net Promoter Score (NPS) serves as a proxy for public confidence in the district. It is calculated by subtracting the percentage of detractors (0-6) from promoter (9-10) which gives a value between -100 to 100. A positive score means there are more people promoting the district than detracting from it. Passives (7-8) represent individuals who do not have an unequivocal opinion about their school or district.



Net Promoter Score - District

How likely are you to recommend Pinellas County Schools to a family member or friend? (N=50)



Note: The Net Promoter Score (NPS) serves as a proxy for public confidence in the district. It is calculated by subtracting the percentage of detractors (0-6) from promoter (9-10) which gives a value between -100 to 100. A positive score means there are more people promoting the district than detracting from it. Passives (7-8) represent individuals who do not have an unequivocal opinion about their school or district.



Grade

Please select your child's grade. (N=42)

Response	Count (N)	Percentage (%)
Pre-K	7	17%
Kindergarten	7	17%
Grade 1	5	12%
Grade 2	4	10%
Grade 3	6	14%
Grade 4	7	17%

Grade (Continued)

Please select your child's grade. (N=42)

Response	Count (N)	Percentage (%)
Grade 5	6	14%
Grade 6	0	0%
Grade 7	0	0%
Grade 8	0	0%

Grade (Continued)

Please select your child's grade. (N=42)

Response	Count (N)	Percentage (%)
Grade 9	0	0%
Grade 10	0	0%
Grade 11	0	0%
Grade 12	0	0%



Follow us on Twitter: @k12insight

www.k12insight.com